Lyapunov exponents of heavy particles in turbulence

Jérémie Bec

CNRS UMR6202, Observatoire de la Côte d'Azur, Boite Postale 4229, 06304 Nice Cedex 4, France

Luca Biferale

Department of Physics and INFN, University of Rome "Tor Vergata," Via della Ricerca Scientifica 1, 00133 Roma, Italy

Guido Boffetta

Dipartimento di Fisica Generale and INFN, University of Torino, Via Pietro Giuria 1, 10125 Torino, Italy and CNR-ISAC c.Fiume 4, 10133 Torino, Italy

Massimo Cencini

INFM-CNR, SMC Dipartimento di Fisica, Università di Roma "La Sapienza," Piazzale A. Moro 2 and ISC-CNR, Via dei Taurini 19, I-00185 Roma, Italy

Stefano Musacchio

CNRS, INLN, 1361 Route des Lucioles, F-06560 Valbonne, France

Federico Toschi

CNR-IAC, Viale del Policlinico 137, I-00161 Roma, Italy and INFN, Sezione di Ferrara, via G. Saragat 1, I-4410 Ferrara, Italy

(Received 7 June 2006; accepted 7 August 2006; published online 7 September 2006)

Lyapunov exponents of heavy particles and tracers advected by homogeneous and isotropic turbulent flows are investigated by means of direct numerical simulations. For large values of the Stokes number, the main effect of inertia is to reduce the chaoticity with respect to fluid tracers. Conversely, for small inertia, a counterintuitive increase of the first Lyapunov exponent is observed. The flow intermittency is found to induce a Reynolds number dependency for the statistics of the finite-time Lyapunov exponents of tracers. Such intermittency effects are found to persist at increasing inertia. © 2006 American Institute of Physics. [DOI: 10.1063/1.2349587]

Impurities suspended in incompressible flows are relevant to several physical processes, such as spray combustion, raindrop formation, and transport of pollutants. ¹⁻³ These particles, being typically of finite size and heavier than the ambient fluid, cannot be modeled as simple tracers. They indeed possess inertia, which is responsible for the spontaneous generation of strong inhomogeneities in their spatial distribution. ⁴⁻⁶ In a turbulent flow, their clustering is more efficient at small scales, below the dissipative scale, where the fluid velocity field is smooth. The intensity of particle clustering there is related to the statistics of the Lyapunov exponents of particle trajectories. ⁷ The behavior of the Lyapunov exponents of inertial particles and the relation with particle clustering was recently investigated in random short-correlated flows. ^{8,9}

In this Letter, be means of high-resolution direct numerical simulations, we investigate the Lyapunov spectra of inertial particles, varying their response time τ_s and the Reynolds number of the carrier turbulent flow. For τ_s larger than the Kolmogorov-scale turnover time $\tau_{\eta \eta}$, the presence of inertia results in a generic reduction of chaoticity: the leading Lyapunov exponent is smaller than the one of tracers and the strongest chaotic fluctuations become less probable. Remarkably, for $\tau_s < \tau_{\eta \eta}$ an increase of chaoticity is observed; this effect can be understood in terms of the preferential concentration of particles in the high-strain regions of the flow. For fluid tracers, we observe intermittency effects on the statis-

tics of chaotic fluctuations: the Reynolds-number dependence deviates from the dimensional prediction. Such deviations are found to persist for particles with inertia.

A small spherical particle of radius a with a density ρ much larger than the density ρ_0 of the surrounding incompressible fluid evolves according to the dynamics¹⁰

$$\dot{\mathbf{x}} = \mathbf{v}, \quad \dot{\mathbf{v}} = -\frac{1}{\tau_s} [\mathbf{v} - \mathbf{u}(\mathbf{x}(t), t)], \tag{1}$$

where u is the fluid velocity at the location x of the particle that moves with velocity \mathbf{v} , and $\tau_s = 2a^2 \rho/(9\nu\rho_0)$ is the Stokes time (ν is the kinematic viscosity of the fluid). Equation (1) holds when the flow surrounding the particle is a Stokes flow; this requires $a \le \eta$, η being the Kolmogorov scale of the flow. The Stokes number is defined as St $=\tau_s/\tau_{\eta}$, where τ_{η} is the eddy turnover time associated with η . Particles are assumed to behave passively: we neglect their feedback on the flow, which is justified for very diluted suspensions.¹¹ For comparison, we also study the motion of neutral particles that follow the dynamics $\dot{x} = u(x(t), t)$, which corresponds to the limit $\tau_s \rightarrow 0$ in Eq. (1). We remark that in (1) we also neglect any possible effect of molecular diffusivity. Although this is generally very small in the case of inertial particles, it can affect the evolution of particle density. 12,13

The incompressible fluid velocity field u(x,t) evolves according to the Navier-Stokes equations

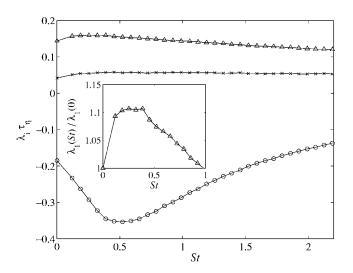


FIG. 1. Lyapunov exponents λ_i for i=1 (triangles), i=2 (crosses), and i=3 (circles) as a function of Stokes number. $R_{\lambda}=185$. In the inset we show the relative growth of the first Lyapunov exponent $\lambda_1(St)/\lambda_1(0)$ occurring at small St.

$$\partial_t \mathbf{u} + \mathbf{u} \cdot \nabla \mathbf{u} = -(1/\rho_0) \nabla p + \nu \Delta \mathbf{u} + \mathbf{f}, \quad \nabla \cdot \mathbf{u} = 0,$$
 (2)

where the forcing provides an external energy input at a rate $\varepsilon = \langle f \cdot u \rangle$. These equations are integrated on a d=3 dimensional grid of size N=128,256,512 with periodic boundary conditions, by means of a fully de-aliased pseudospectral parallel code with second-order Adams-Bashforth timestepping. Energy is injected by keeping constant the spectral content of the two smallest wave-number shells. Viscosity is chosen to resolve well the small-scale velocity ($k_{\text{max}} \eta \approx 1.7$). The Reynolds numbers based on Taylor's microscale are in the range $R_{\lambda} \in [65:185]$ (see Ref. 14 for further details).

Once the fluid flow has reached a statistically stationary state, particles are homogeneously seeded with initial velocities equal to the fluid velocity at their locations. We followed 33 sets of 2000 particles with Stokes numbers ranging from 0 to 2.2 for a time $\approx 200 \tau_n$ after relaxation of transients.

In order to compute the Lyapunov spectrum, we follow along each particle trajectory the time evolution of $2 \times d$ infinitesimal displacements in the position-velocity phase space obtained by linearizing the particle dynamics (1). The infinitesimal volume V^j , defined by j linear independent tangent vectors, grows in time with an exponential rate $\sum_{i=1}^{j} \gamma_i(T) = (1/T) \ln[V^j(T)/V^j(0)]$, which defines the *finite-time Lyapunov exponents* $\gamma_i(T)$ (FTLE), also called stretching rates. They asymptotically converge to the Lyapunov exponents $\lambda_i = \lim_{T \to \infty} \gamma_i(T)$, which by definition are labeled in decreasing order $\lambda_1 \ge \cdots \ge \lambda_{2d}$. To compute these exponents numerically, we make use at each time lag τ_η of a standard technique based on the orthonormalization of the infinitesimal displacements by a Gram-Schmidt procedure (see, e.g., Ref. 15).

In Fig. 1, we show the behavior of the first three Lyapunov exponents as a function of St for the largest value of the Reynolds number. These three exponents rule the time evolution of infinitesimal elements in the physical space. For

the range of Stokes numbers investigated here, we observe $\lambda_4 \sim \lambda_5 \sim \lambda_6 \approx -1/\tau_s$, signaling the relaxation of particle velocities to the fluid.

The largest Lyapunov exponent λ_1 measures the chaotic separation of particle trajectories. To understand how chaoticity is affected by inertia, two mechanisms have to be considered. First, inertial particles have a delay on the fluid motion; this means that their velocity is approximately given by that of tracers with a time filtering over a time window of size τ_s . This effect weakens chaoticity. Second, heavy particles are ejected from persistent vortical structures and concentrate in high-strain regions. Since these portions of the flow are characterized by larger stretching rates, the chaoticity of particle trajectories is increased with respect to tracers that homogeneously visit all the regions. As emphasized in the inset of Fig. 1, the latter effect dominates for St < 1, where λ_1 is larger than the Lyapunov exponent of the fluid tracers (St=0). This is not predicted from analytical and numerical studies done in white-in-time random velocity fields: 9 such flows clearly possess no persistent structures. Conversely, at sufficiently large St, the Lyapunov exponent decreases: preferential concentration is then negligible and the time-filtering approximation becomes relevant. For such a large inertia, the white-in-time models apply and indeed predict a decrease of λ_1 as a function of St. Note that the competition between filtering and preferential concentration described above also enters in the distribution of particle acceleration.14

As observed in Fig. 1, the time evolution of infinitesimal surfaces is also affected by these two mechanisms. Indeed, at varying St, the second Lyapunov exponent λ_2 displays a behavior qualitatively similar to that of λ_1 . For the tracers (St =0), incompressibility of the flow implies $\lambda_1+\lambda_2+\lambda_3=0$. Since for a time-reversible dynamics one has $\lambda_2=0$, the ratio λ_2/λ_1 is a measure of the irreversibility of the dynamics. Previous numerical investigations at moderate Reynolds numbers indicate $\lambda_2/\lambda_1=0.25$; our simulations indicate $\lambda_2/\lambda_1=(0.28\pm0.02)$. This irreversibility stems from the fact that the Navier-Stokes equation itself is not invariant with respect to time reversal.

The behavior of λ_3 as a function of St markedly differs from that of the first two exponents. Due to the dissipative nature of the inertial particle dynamics, volumes in physical space are not conserved. Indeed, the volume growth rate, defined as $\Lambda = \lambda_1 + \lambda_2 + \lambda_3$, which identically vanishes for fluid tracers, is negative for all Stokes numbers in the range $0 < \text{St} \le 1.72$ (see Fig. 2). This means that all volumes from physical space contract to zero at large times. Such clustering, which happens at scales much smaller than η , is a consequence of the convergence of particle trajectories toward a dynamically evolving (multi)fractal set. The fractal dimension of this attractor can be estimated by means of the Kaplan-Yorke (or Lyapunov) dimension¹⁷ as $d_{\lambda}=J$ $+\sum_{i=1}^{J} \lambda_i / |\lambda_{J+1}|$, where J is the largest integer such that $\sum_{i=1}^{J} \lambda_i > 0$. The fractal dimension of inertial particles is represented in Fig. 2 as a function of St. The minimum at St ≈ 0.5 corresponds to maximal clustering. For St $\gtrsim 1.72$, the fractal dimension becomes greater than d=3, indicating that the spatial distribution of particles is not fractal anymore. For

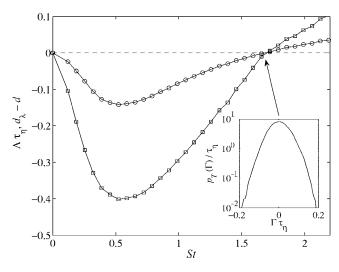


FIG. 2. Lyapunov dimension d_{λ} (squares) and volume growth rate $\Lambda = \sum_{i=1}^{3} \lambda_i$ (circles) as a function of Stokes number $(R_{\lambda} = 185)$. Inset: PDF of the finite-time volume growth rate $\Gamma(T)$ for $T \approx 80 \tau_m$.

 $St \approx 1.72$, the volume growth rate Λ vanishes, meaning that the dynamics of such particles preserve volumes on average. However, the finite-time volume growth rate $\Gamma = \gamma_1 + \gamma_2 + \gamma_3$ experiences large fluctuations, as shown in the inset of Fig. 2. As a result, strong local inhomogeneities are present in the particle concentration also at large values of St.

We now turn to the study of the Lyapunov exponent dependence on the Reynolds number of the flow. The inset of Fig. 3 shows the first Lyapunov exponent for neutral particles (i.e., St=0) as a function of R_{λ} . Since λ_1 is a small-scale turbulent quantity with the dimension of an inverse time, one expects $\lambda_1 \tau_{\eta} \approx$ const and thus $\lambda_1 \propto R_{\lambda}$. However, as a consequence of the intermittent fluctuations of the velocity gradients in turbulent flows, one can predict an anomalous dependence on Reynolds number $\lambda_1 \propto R_{\lambda}^{\alpha}$ with $\alpha < 1$. This implies that $\lambda_1 \tau_{\eta}$ decreases with Reynolds, as indeed confirmed by our simulations.

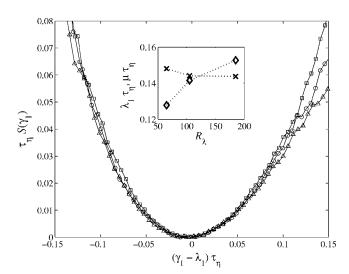


FIG. 3. Cramér function $S(\gamma_1)$ for fluid tracers for $R_\lambda=65$ (squares), 105 (circles), and 185 (triangles). Inset: Lyapunov exponent λ_1 (crosses) and reduced variance $\mu=T\sigma^2$ (diamonds) as a function of R_λ .

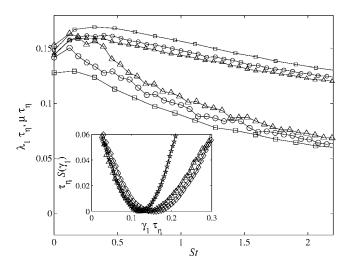


FIG. 4. Mean value λ_1 (small symbols) and reduced variance μ (large symbols) of the FTLE as a function of the Stokes number, for R_{λ} =65 (squares), R_{λ} =105 (circles), and R_{λ} =185 (triangle). Inset: Cramér function $S(\gamma_1)$ for $R_{\lambda} \approx 185$, and various values of the Stokes number: St=0 (triangles), St=0.32 (diamonds), and St=2.19 (stars).

Intermittency is actually expected to affect the whole probability distribution function (PDF) of the largest finitetime Lyapunov exponents $\gamma_1(T)$. For T sufficiently large, the distribution of FTLE is expected to obey a large-deviation principle, i.e., $p_T(\gamma_1) \propto \exp[-TS(\gamma_1)]$. The Cramér (or rate) function $S(\gamma_1)$ is a non-negative concave function that vanishes at its minimum, attained for $\gamma_1 = \lambda_1$. Small fluctuations occurring when $|\gamma_1 - \lambda_1| \ll T^{-1/2}$ are described by the centrallimit theorem, which amounts to approximating $S(\cdot)$ by a parabola in the vicinity of its minimum. The effect of intermittency on such small fluctuations can be measured from the variance $\sigma^2 \equiv \langle (\gamma_1 - \lambda_1)^2 \rangle$ of the FTLE, or more particularly from the reduced variance $\mu = T\sigma^2$, which measures the width of the Cramér function. As predicted in Ref. 18, intermittency is responsible for an anomalous dependency of μ on the Reynolds number. More particularly, $\mu \tau_n$ is expected to grow with R_{λ} . This tendency is qualitatively confirmed by our simulations as shown in the inset of Fig. 3. The signature of intermittency on the higher-order statistics of γ_1 can hardly be measured in a reliable way. Indeed, as shown in Fig. 3, the PDFs of γ_1 for the three R_{λ} considered, once centered and normalized, almost collapse for fluctuations as large as 3σ . However, it is still possible to observe a systematic deviation from the Gaussian distribution. Because of incompressibility, the left tail of the PDF is bounded by the constraint that $\gamma_1 > 0$. It thus has to decrease faster than a Gaussian, as indeed observed. The right part of the PDF is related to strong velocity gradients. Such events apparently lead to a tail that is fatter than Gaussian. Turbulent intermittency should therefore mainly affect the right tail.

For inertial particles, intermittent corrections act in the same direction as for fluid tracers. Figure 4 shows the behavior of λ_1 and of the reduced variance μ as a function of the Stokes number for various Reynolds numbers. As for tracers, for any given St, $\lambda_1 \tau_\eta$ decreases while $\mu \tau_\eta$ increases with R_λ . The inset of Fig. 4 shows, for $R_\lambda = 185$, the Cramér function of the FTLE $\gamma_1(T)$ for both neutral particles (St=0) and

inertial particles with two different St. For St < 1, the whole distribution shifts to higher values, signaling the increased chaoticity. For St>1, the distribution of FTLE shifts to lower values and fluctuations become less probable. The asymmetry observed in the PDF of tracer stretching rates decreases with inertia. At the largest values of St that are considered, the Cramér function γ_1 becomes indistinguishable from a parabola. Finally, it is worth noticing that the dependence on the Reynolds number is less significant for the volume growth rate Λ , and thus for the fractal dimension. Intermittency affects only weakly particle clustering. A clearer understanding of this issue requires an investigation of larger values of the Reynolds number with longer statistics. This can hardly be achieved numerically but could be done experimentally using standard box-counting techniques to estimate the fractal dimensions of the particle spatial distribution.

We have seen that two mechanisms enter the dynamics of inertial particles: they concentrate in high-strain regions and they lag behind the fluid flow. In the limit of either small or large inertia, one of the two effects dominates the other. At present, tackling analytically the behavior of the largest Lyapunov exponent as a function of the Stokes number could only be done in these asymptotics. For the range of Stokes numbers considered here, both effects compete and influence the Lyapunov exponents, preventing a complete analytical description. A numerical confirmation of the present theoretical predictions would require greater computational resources.

We acknowledge useful discussions with A. Celani and A. Lanotte. This work has been partially supported by the EU under Contract No. HPRN-CT-2002-00300, and the Galileo program on Lagrangian Turbulence. Numerical simula-

tions have been performed at CINECA (Italy) and IDRIS (France) under the HPC-Europa program, Contract No. RII3-CT-2003-506079.

- ¹S. Post and J. Abraham, "Modeling the outcome of drop-drop collisions in diesel sprays," Int. J. Multiphase Flow **28**, 997 (2002).
- ²G. Falkovich, A. Fouxon, and M. Stepanov, "Acceleration of rain initiation by cloud turbulence," Nature (London) 419, 151 (2002).
- ³J. Seinfeld, *Atmospheric Chemistry and Physics of Air Pollution* (Wiley, New York, 1986).
- ⁴J. K. Eaton and J. R. Fessler, "Preferential concentrations of particles by turbulence," Int. J. Multiphase Flow **20**, 169 (1994).
- ⁵T. Elperin, N. Kleeorin, and I. Rogachevskii, "Self-excitation of fluctuations of inertial particle concentration in turbulent fluid flow," Phys. Rev. Lett. **77**, 5373 (1996).
- ⁶A. Pumir and G. Falkovich, "Intermittent distribution of heavy particles in a turbulent flow," Phys. Fluids **16**, L47 (2004).
- ⁷J. Bec, "Fractal clustering of inertial particles in random flows," Phys. Fluids **15**, L81 (2003).
- ⁸M. Wilkinson and B. Mehlig, "Caustics in turbulent aerosols," Europhys. Lett. 71, 186 (2005).
- ⁹K. Duncan, B. Mehlig, S. Ostlund, and M. Wilkinson, "Clustering by mixing flows," Phys. Rev. Lett. 95, 240602 (2005).
- ¹⁰M. R. Maxey and J. Riley, "Equation of motion of a small rigid sphere in a nonuniform flow," Phys. Fluids 26, 883 (1983).
- ¹¹J. R. Fessler, J. D. Kulick, and J. K. Eaton, "Preferential concentration of heavy particles in a turbulent channel flow," Phys. Fluids 6, 3742 (1994).
- ¹²E. Balkovsky, G. Falkovich, and A. Fouxon, "Intermittent distribution of inertial particles in turbulent flows," Phys. Rev. Lett. 86, 2790 (2001).
- ¹³T. Elperin, N. Kleeorin, V. S. L'vov, I. Rogachevskii, and D. Sokoloff, "Clustering instability of the spatial distribution of inertial particles in turbulent flows," Phys. Rev. E 66, 036302 (2002).
- ¹⁴J. Bec, L. Biferale, G. Boffetta, A. Celani, M. Cencini, A. Lanotte, S. Musacchio, and F. Toschi, "Acceleration statistics of heavy particles in turbulence," J. Fluid Mech. 550, 349 (2006).
- ¹⁵A. Crisanti, G. Paladin, and A. Vulpiani, *Product of Random Matrices* (Springer Verlag, Berlin, 1993).
- ¹⁶S. Girimaji and S. Pope, "Material element deformation in isotropic turbulence," J. Fluid Mech. 220, 427 (1990).
- ¹⁷J.-P. Eckmann and D. Ruelle, "Ergodic theory of chaos and strange attractors," Rev. Mod. Phys. 57, 617 (1985).
- ¹⁸A. Crisanti, M. H. Jensen, G. Paladin, and A. Vulpiani, "Intermittency and predictability in turbulence," Phys. Rev. Lett. 70, 166 (1993).